




Journey to a Smarter Supply Chain

with Sean Mancini - Director of Digital Supply Chain Analytics

In Analytics

3 is the smallest number required to create a pattern




In Analytics

3 is the smallest number required to create a pattern

In Physics

3 classical states of matter (solid, liquid, gas)

Newton's 3 Laws of Motion




In Analytics

3 is the smallest number required to create a pattern

In Physics

3 classical states of matter (solid, liquid, gas)

Newton's 3 Laws of Motion



In Communication & Reference

"A,B,C"
"3 Little Pigs"
"Snap, Crackle, Pop!"



Largest retailer of diamond jewelry





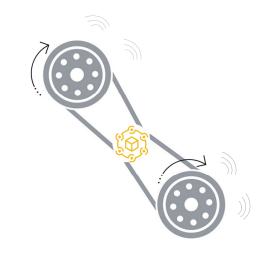
Largest retailer of diamond jewelry



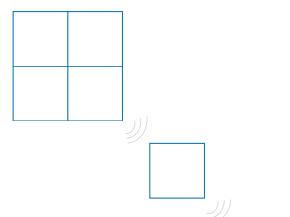
Logic will get you from A to B. Imagination will take you everywhere.

- Albert Einstein

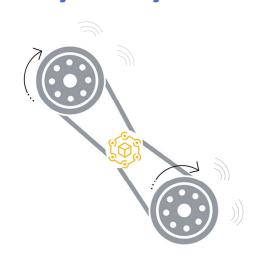
Analytic Flywheel



First Principles



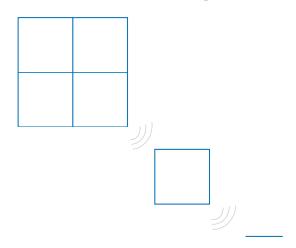
Analytic Flywheel



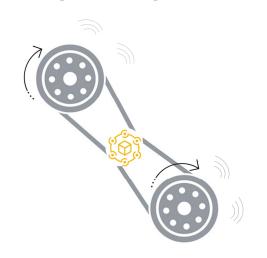
Supply Chain



First Principles



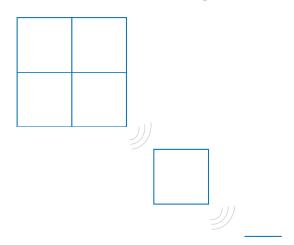
Analytic Flywheel



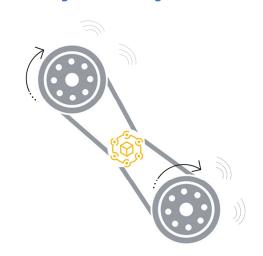
Supply Chain



First Principles



Analytic Flywheel



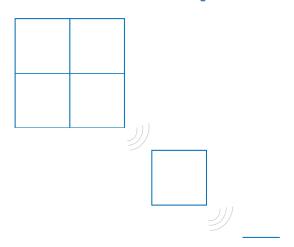
FIRST PRINCIPLE #1

We sell individual merchandise (SKUs) in our brick & mortar and eCommerce sites

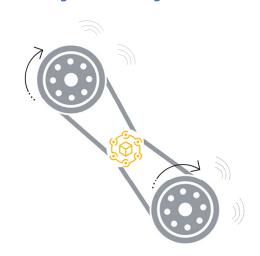
Supply Chain



First Principles



Analytic Flywheel

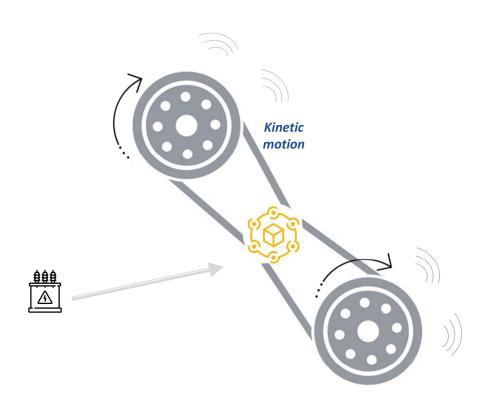


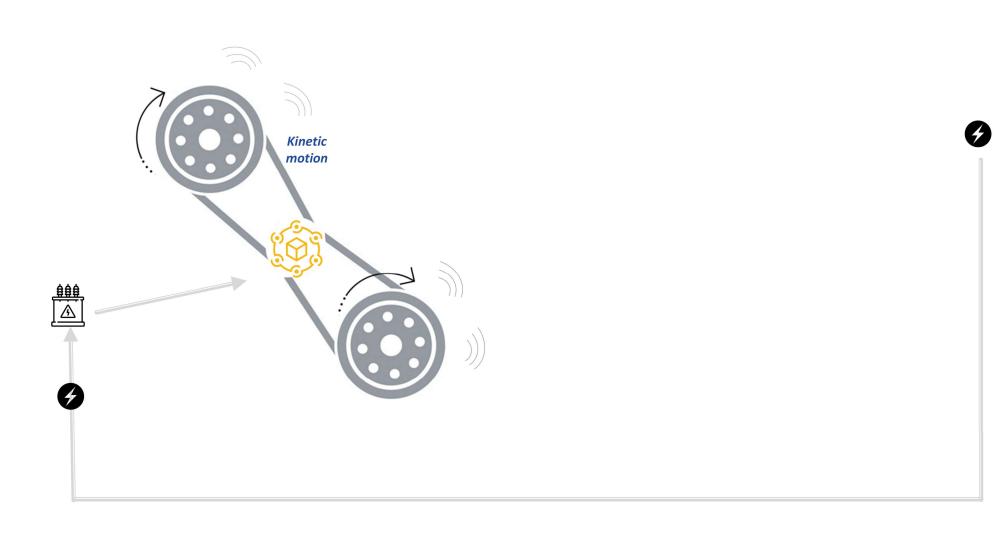
FIRST PRINCIPLE #1

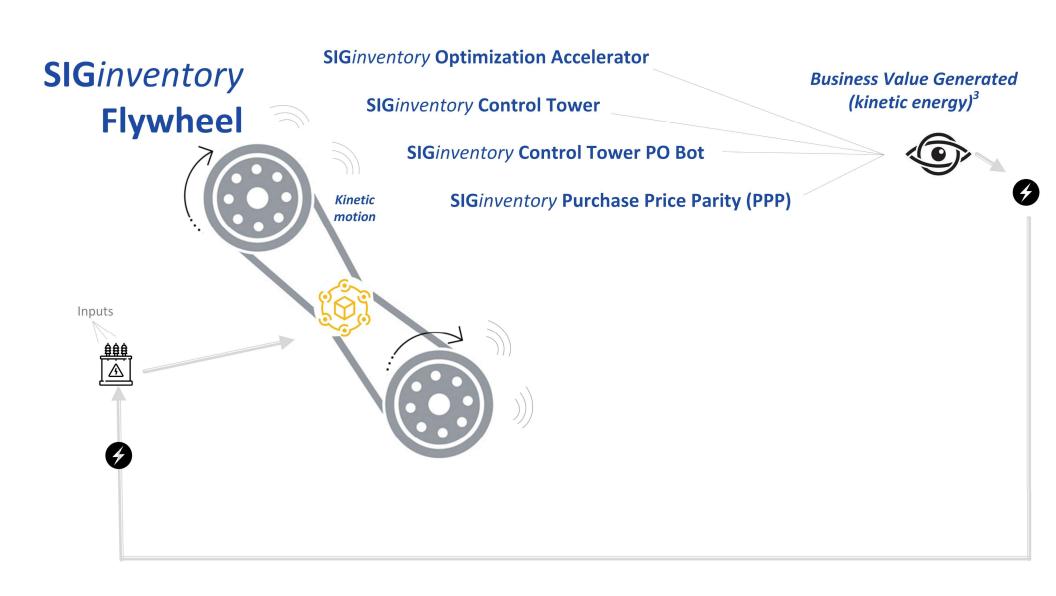
We sell individual merchandise (SKUs) in our brick & mortar and eCommerce sites

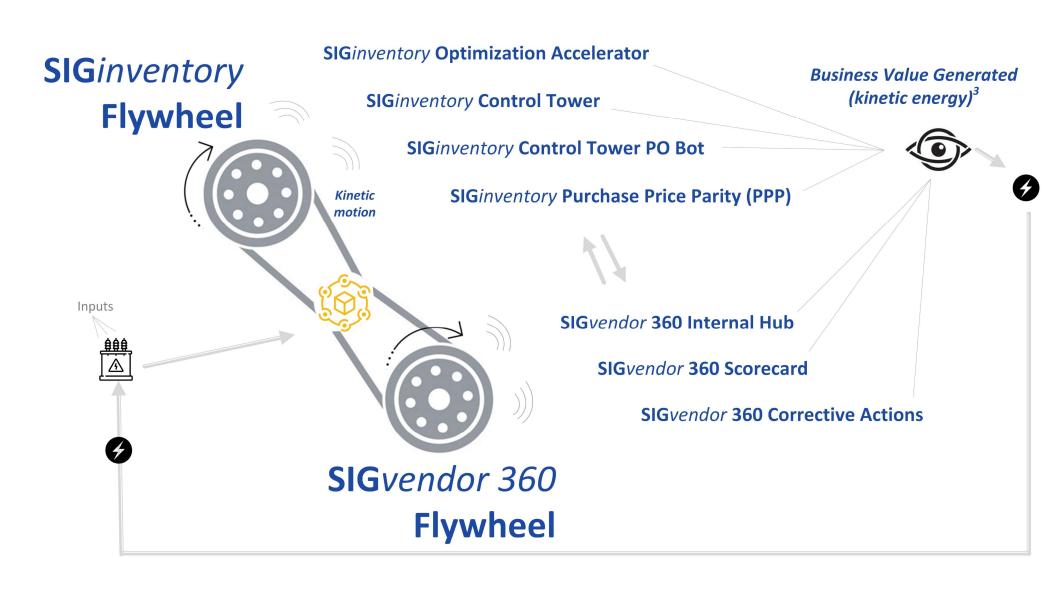
FIRST PRINCIPLE #2

We buy individual SKUs from vendors









Siloed teams / redundant effort



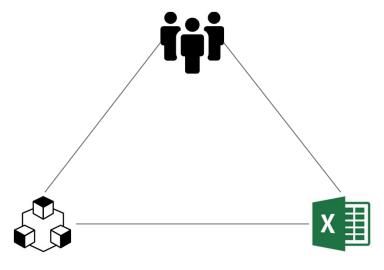
Siloed teams / redundant effort





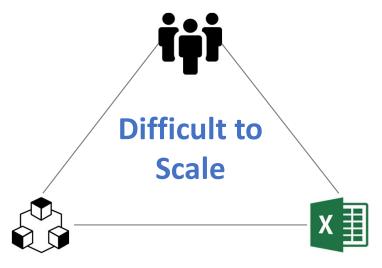
Disparate systems / manual processes

Siloed teams / redundant effort



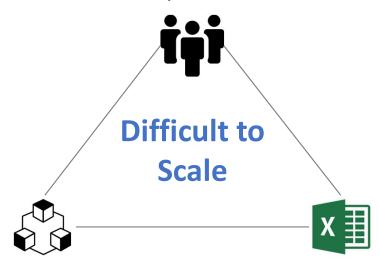
Disparate systems / manual processes

Siloed teams / redundant effort



Disparate systems / manual processes

Siloed teams / redundant effort



Disparate systems / manual processes

Connected teams



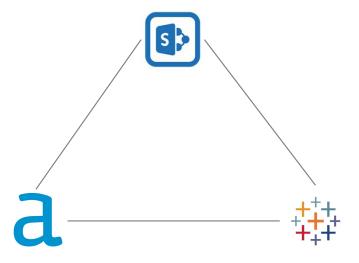
With SIGvendor 360 Flywheel

Siloed teams / redundant effort

Difficult to
Scale

Disparate systems / manual processes

Connected teams



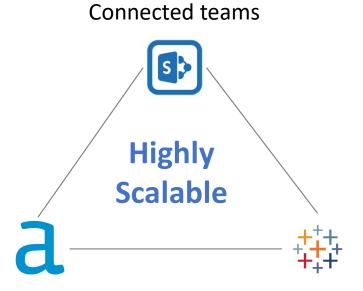
Disparate systems persist BUT are **blended** through automation

With SIGvendor 360 Flywheel

Siloed teams / redundant effort

Difficult to
Scale

Disparate systems / manual processes



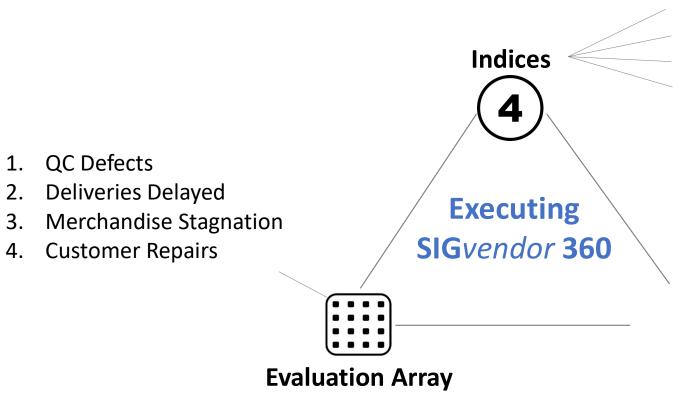
With SIGvendor 360 Flywheel

Disparate systems persist BUT are

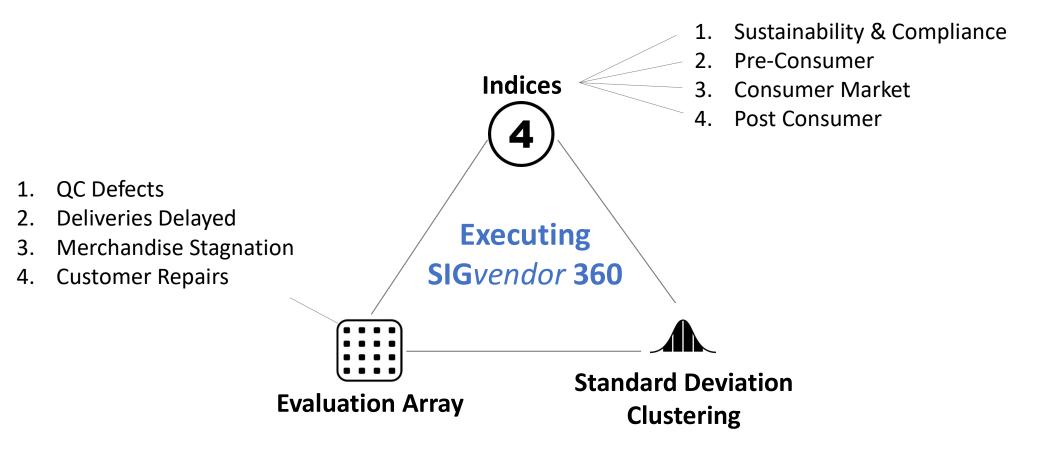
blended through automation

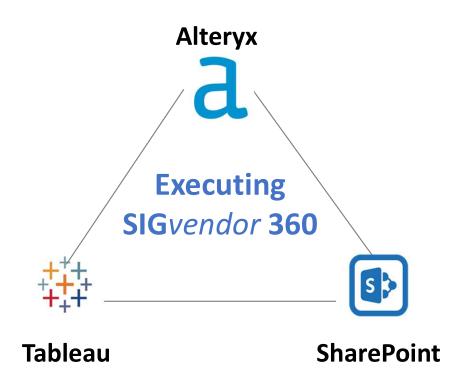


- 1. Sustainability & Compliance
- 2. Pre-Consumer
- 3. Consumer Market
- 4. Post Consumer



- 1. Sustainability & Compliance
- 2. Pre-Consumer
- 3. Consumer Market
- 4. Post Consumer





Enterprise
Systems,
Reporting
& Modeling

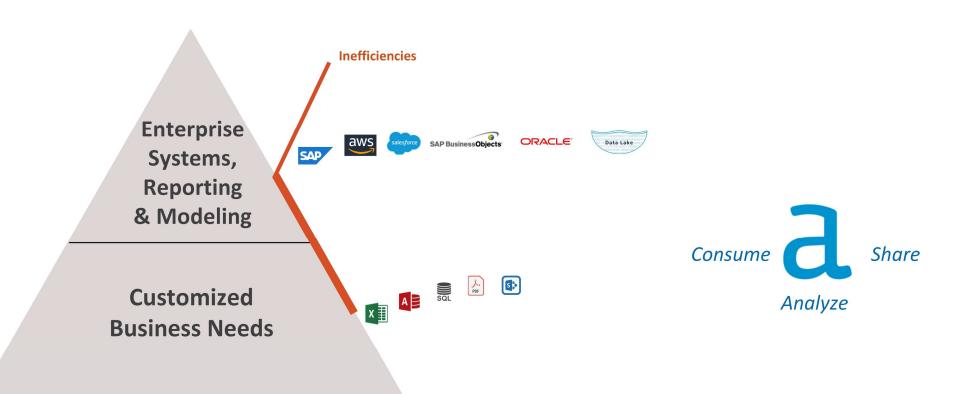
Customized Business Needs

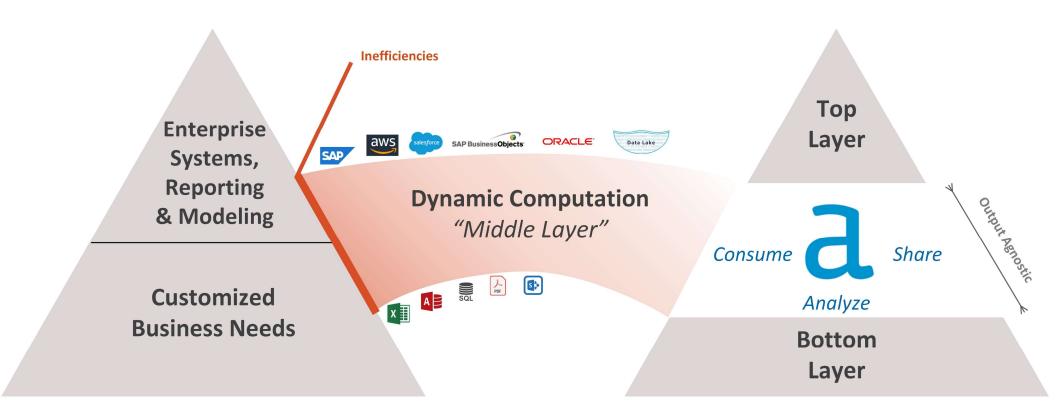


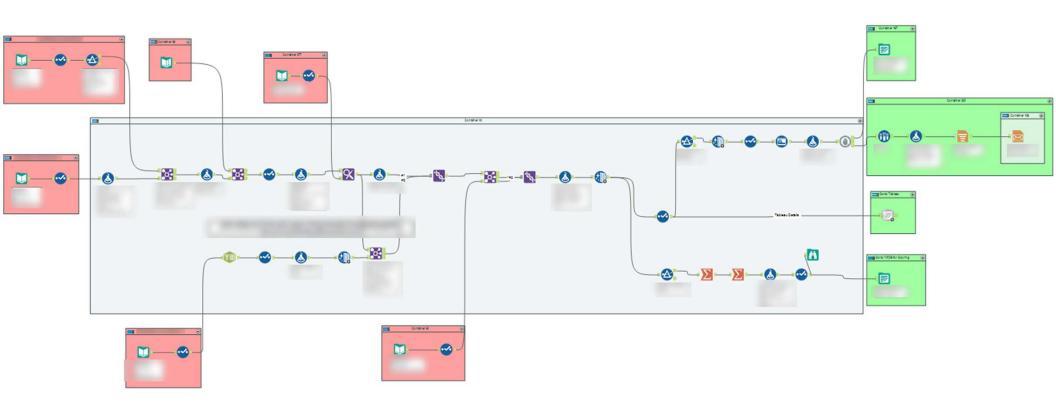
Enterprise
Systems,
Reporting
& Modeling


Customized Business Needs









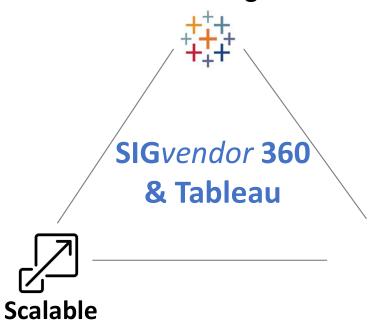


SIGvendor 360 & Tableau

Discoverable and Static Insight

SIGvendor 360 & Tableau

Discoverable and Static Insight

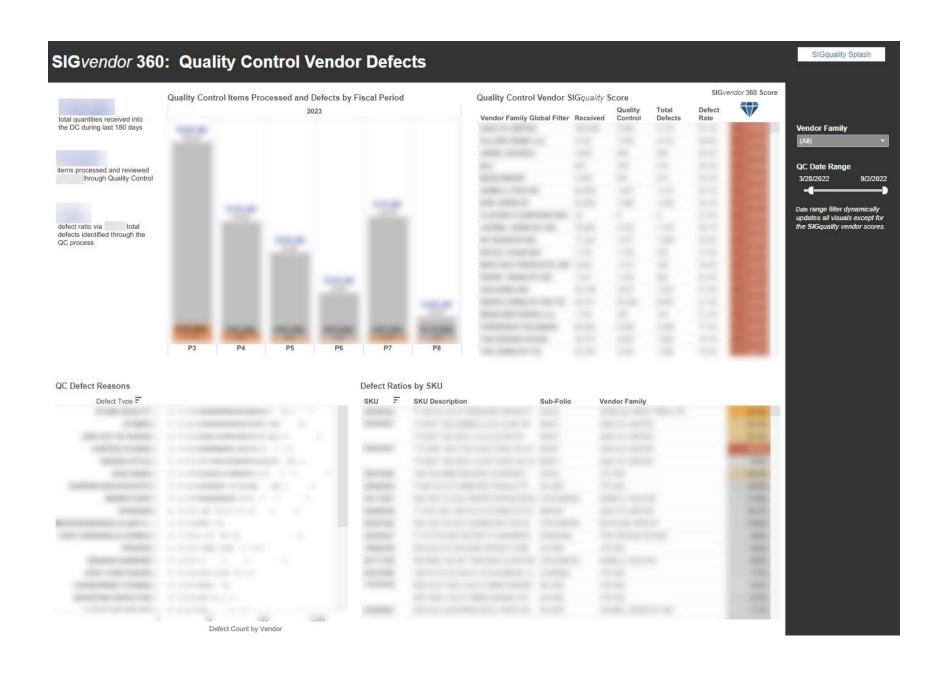


Static Insight SIGvendor 360 & Tableau Scalable Perspectives

SIGvendor 360: Signet Vendor Scorecard Summary value that ranges from 3.9999 (top performer) down to -3.9999 (bottom performer). A score near zero is considered an average performer when compared to the entire Signet vendor network. SIGquality Splash SIGvendor 360 SIGvendor 360 Citizenship and Sustainability Index Top Performing Vendors **Bottom Performing Vendors** Score 💝 Score 💮 Evaluation of vendor citizenship and sustainability areas No Score Bottom Below Average Average Average Performer Performer Performer Performer SAP Number(s) SAP Number(s) CS01 - VBA and Certifications CS02 - Vendor Goodwill Asset Returns Pre-Consumer Index Top Performing Vendors **Bottom Performing Vendors** Evaluation of the quality of purchasing and receipt of vendor merchandise SAP Number(s) SAP Number(s) Vendor Family Vendor Family Above No Score Average Average Performer Performer Performer IN01 - QC Vendor Defects & Rejections IN02 - Deliveries Delayed Consumer Market Index **Top Performing Vendors Bottom Performing Vendors** Evaluation of the marketability and value consumers place with respect to vendor merchandise Vendor Family SAP Number(s) SAP Number(s) Below Vendor Family Average Average Average Performer Performer Performer Bottom No Score Performer MK01 - Merchandise Stagnation Post-Consumer Market Index Evaluation of the marketability and value consumers place with respect to vendor merchandise Below No Score Bottom Average Performer Performer Performer Average Performer Performer Performer PC01 - Customer Returns

Vendor Report

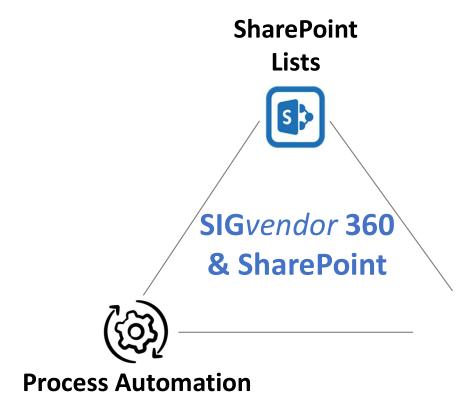
SIGvendor 360 scoring uses a statistical standard deviation calculation to assign to the Signet vendor a

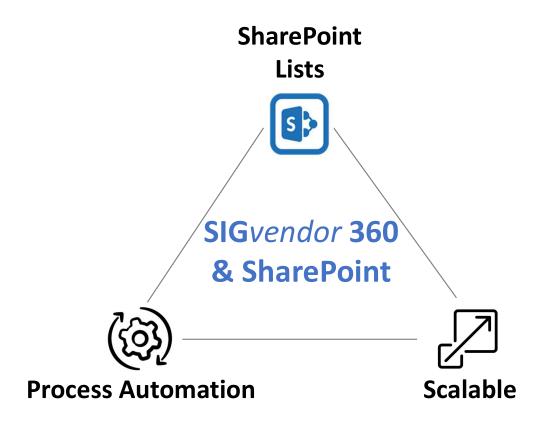


SharePoint Lists



SIGvendor 360 & SharePoint







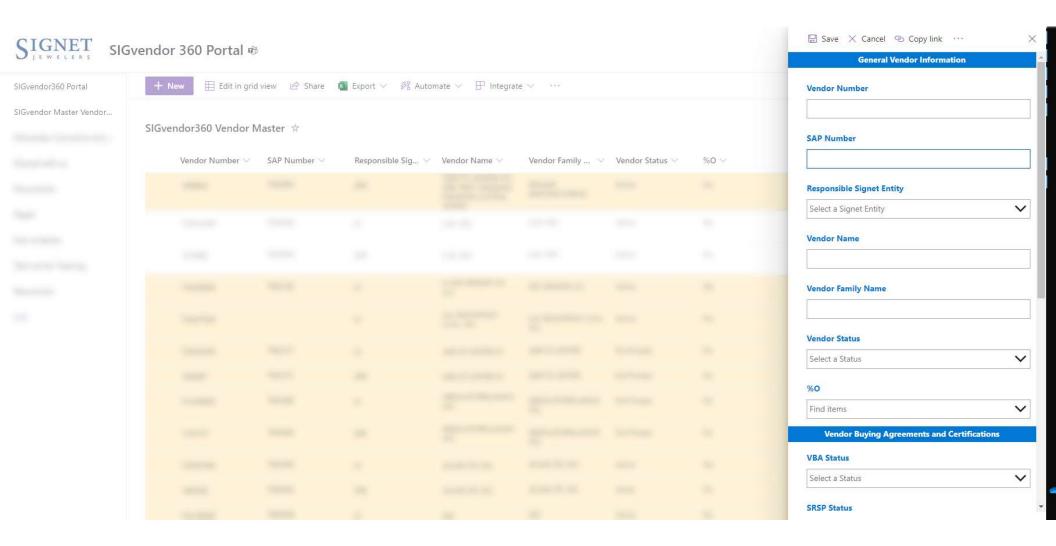
SIGvendor 360 Portal &

+ New v 🔯 Page details 🔙 Analytics

SIGvendor360 Portal

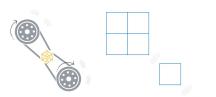
SIGvendor Master Vendor...






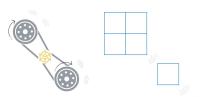



Mindset





Mindset





Toolset

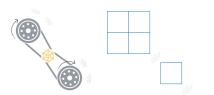







Imagination

Mindset





Toolset

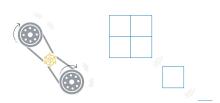


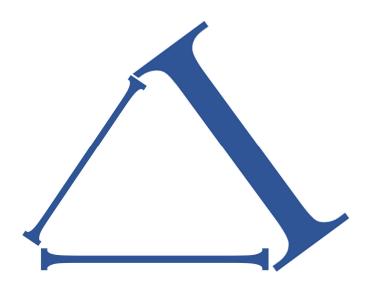




Imagination

Mindset





Toolset







Let's collaborate on Analytics Everywhere Connect with me on LinkedIn



https://www.linkedin.com/in/sean-mancini/